Event Number:

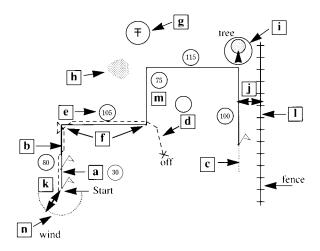
JUDGE'S BOOK FOR TRACKING TD, TDX, AND VST (Please Circle One)

Name of Club:		
Date:	Judge:	
Scheduled Drawing Time:	Total No. Dogs	to be Judged:
Catalogue Numbers of Dog	gs Entered in the Test:	
	PROCEDURE FOR JUDGES T	O FOLLOW
Judges for a TDX and a VS	<u> </u>	oth Judges for a TD tracking test, by both otted at least the day prior to the test and of the test.
showing the approximate le charted by a solid line and	ength in yards of each leg, major landme each Judge will mark with a broken line	ach track shall be prepared by each Judge, arks and boundaries, if any. The track is to be e, the approximate course taken by the dog, A separate chart must be prepared in the same
	ign his/her charts and show on each who	as to show the approximate course followed by bether the dog passed or failed and whether all
Information on the chart sh	all also include the following: (See Sar	mple Charts)
Dog's Catalog No. Total Yards Veg. Articles Ground Conditions Obstacles/Surfaces Dog's Starting Time Weather Conditions	Track No. Total Yards Non-Veg Breed/Sex Time Tracklayer Star Time X-Tracklayer S Dog's Finishing Time Wind Direction at the	AKC Reg. No. rted Started
If a dog is not tracking, it	shall not be marked "passed" even thou	gh it may have found the article(s).
-	et, the Tracking Secretary shall forward of the keep one set for the club files. Each Ju	÷

Signature of Judge

Section 14. Sample Charts

TD Chart Information



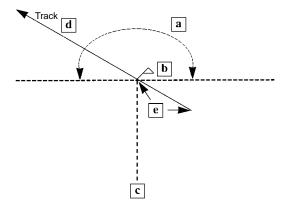
- a. 30 yards between the two starting flags.
- b. Must be more than 30 yards beyond the 2nd starting flag to the 1st turn.
- The tracklayer proceeds straight ahead for 30 yards, after dropping the article.
- d. Indicate dog's path with dashes (may use red).
- e. Circle distances between turns.
- f. Must have both right turns and left turns, at least two right angle turns well out in the open.
- g. Telephone pole used to indicate direction of leg.
- h. Rock used to indicate location of turn.
- i. Tree used to indicate direction of leg and location of turn.
- j. Track must be at least 15 yards from boundary or fence.
- k. Keep spectators 50 yards from the start.
- I. Indicate major features such as fences, roads, hills, slopes, vegetation, etc.
- m. Legs must be at least 50 yards long.
- n. Indicate direction of wind at start.

GENERAL COMMENTS FOR ALL CHARTS

- Angles on the chart should be approximately the same as the angles on the track. The lengths of the legs should be approximately by proportional to the legs of the track.
- Keep copies of charts and field notes for at least six months. Charts should have sufficient details so that with the help of field notes the track could be reconstructed.
- 3. Use a pen to make the charts—make sure copies are clear.

One Way to Plot a TDX Start

- a. Judges determined an arc of 180 degrees. It should be possible for the track to go in any direction in this arc.
- b. Judges put in the starting flag.
- c. Judges set the path of handler and dog's approach perpendicular to the arc.
- d. Judges determine the direction of the track.
- Judges make sure the tracklayer approaches the starting flag straight along the direction of the track for at least 30 yards.



TDX Chart Information

- a. 30 yard straight in approach to start flag for tracklayer.
- b. 180 degree arc, if possible, for direction of the 1st leg.
- Handler and dog approach at less than 90 degrees to the direction of the tracklayer.
- d. Obstacle clearly identified and yards indicated.
- e. Crosstrack has direction and shall be more than 30 yards from obstacle, 50 yards from a turn and more than 75 yards from the Start, including the entrance and exit of the tracklayer.
- f. Each segment of the leg marked with yards.
- g. Total yards for each leg circled.
- h. Cross tracklayers proceed 50 yards in a straight line before the first crossing of the track, and more than 50 yards after 2nd crossing before exiting.
- Article shall be dropped more than 30 yards from a turn, obstacle or crosstrack.
- j. Drop in woods is more than 30 yards from turn and 30 yards from the exit of the woods that are the obstacle.
- k. Minimum length of any leg is 50 yards.
- I. Landmarks and turn markers are clearly indicated.
- m. Crosstracks are widely separated.
- n. Articles are widely separated.
- o. Tracks contain maximum of 7 turns.
- p. Tracks contain 3 obstacles if possible, with 2 being the minimum
- q. Track meets the yardage requirement of 800 to 1000 (960).
- r. Wind direction at the start is indicated.
- s. Start and finish are clearly marked.
- t. Chart contains the Registration Number of the dog.

TDX Chart DOG'S CATALOG #_____1 TRACK#_____1 TOTAL YARDS _____9 Chart the track in solid line; the dog's course in broken line on graph below. __TOTAL YARDS _ 960 Stump ∐ Drop Log/ Rose \bigotimes_{\Box} Bush (120) Woods 50 K d Exit Gap In Fuzzy (140) Bush Trees (60) Tree 90 \otimes_{s} h Small Pine Finish (140) Lacy □ T.P. е Top Large Gold Tree | | Small 30 Tree Pine i 11' 130 (X) Drop | | Bare n Goldenrod⁽ Tree m 55 \mathbf{I} Stream d d $\mathbf{L}\mathbf{L}$ Pine f Heavy f 11 50 Gold 45 f Bush 245 **|** | 50 **75** g 个个回 Wind е s b Start Slipper <u> Glove</u>

Passed or Failed	Passed	Articles:	1.Sock	2. Slipper
(if failed state reason) Tracklayer Started	7:00 A.M.		3. <u>Handkerchi</u> ef	4. Glove
X-Tracklayer Started			1. Heavy Sumac	2. Stream
Dog's Starting Time		Surfaces:	з <u>Woods</u>	4
Dog's Finishing Time _		Breed/Sex _	German Shepl	nerd
Ground Conditions	Medium Dry	AKC Regis.#	D00000000	
Weather Conditions _	Cool and Sunny	Event #	2000000000	
Wind Speed	Light			

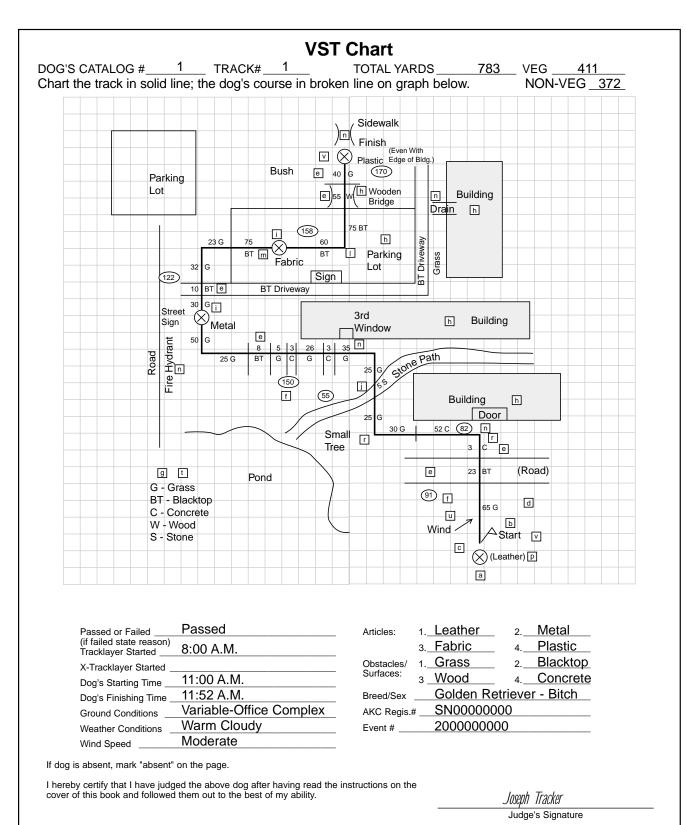
If dog is absent, mark "absent" on the page.

I hereby certify that I have judged the above dog after having read the instructions on the cover of this book and followed them out to the best of my ability.

Joseph	Tracker
.ludae	's Signature

VST Chart Information NOTES

- a. 30 yards straight in approach to start flag for tracklayer.
- b. 180 degree arc, if possible, for direction of the 1st leg.
- Handler and dog approach at less than 90 degrees to the direction of the tracklayer.
- d. Start and first 20 yards is on grass.
- e. Each change of surface is clearly marked as to type of surface and yards for each change of surface.
- f. Total yards for each leg is circled.
- g. At least 3 different surfaces, including 1 vegetated and 2 non-vegetated were used.
- h. All major structures are clearly identified, i.e., buildings, roadways, parking lots and bridges.
- i. Drop is more than 10 yards from a turn.
- j. There is no drop on any short connecting leg.
- k. Minimum length of any leg is 30 yards.
- I. The nonfringeable, moment of truth, hard surface turn meets the requirements.
- m. Drop number 2 or 3 is on a non-vegetated surface.
- n. Landmarks and turn markers are clearly indicated.
- o. Articles are widely separated.
- p. Start article must be fabric or leather.
- q. Track contains at least 4 but not more than 8 turns.
- r. Track contains both right angle and left angle turns (90 degree turns).
- s. Track meets the yardage requirements of 600 800 (783).
- t. Track is comprised of 47.5% non-vegetated surfaces (track requires 33 1/3%-50%).
- u. Wind direction at the start is indicated.
- v. Start and finish are clearly marked.
- w. Chart contains the Registration Number of the dog.
- x. Chart has a legend.



010 04741 00 "	TD A OLC	TOTAL \/^ DDC		
G'S CATALOG # art the track in solid line; the	I KACK#	IOIAL YARDS_	VE	:G
art the track in solid line, the	e dog's course in broken	line on graph be	elow. INC	IN-VEG
		A 12 L		•
Passed or Failedif failed state reason)		Articles:	1	
racklayer Started			3	4
K-Tracklayer Started		Obstacles/ Surfaces:	1	
Oog's Starting Time			3	
Dog's Finishing Time				
Ground Conditions			#	
Veather Conditions		Event #		
Vind Speed				
f dog is absent, mark "absent" on th	e page.			